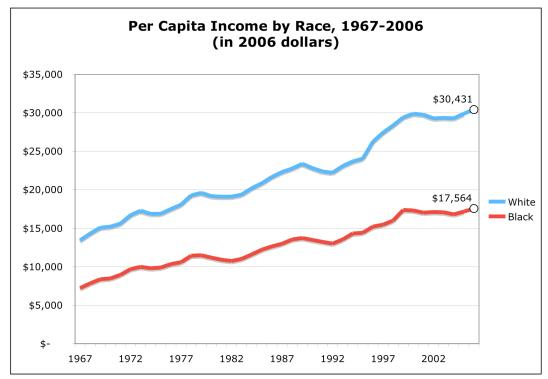
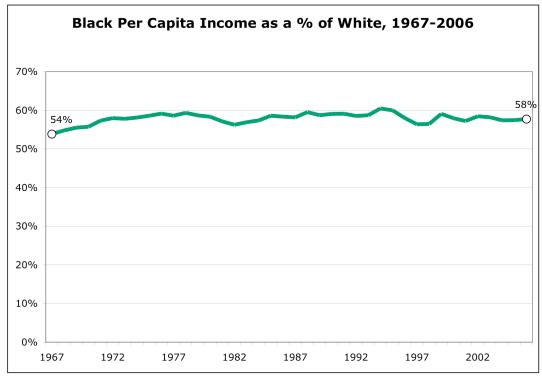


RACIAL WEALTH DIVIDE



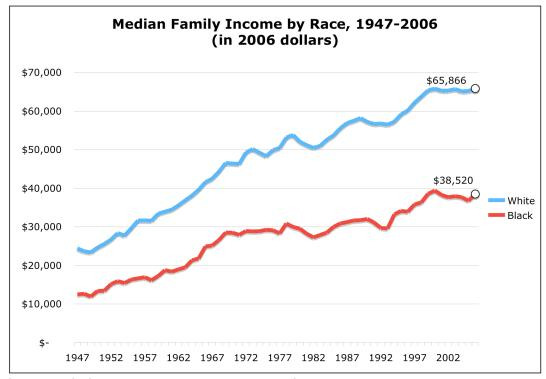


Source: U.S. Census Bureau, Historical Income Statistics, Table P-1.

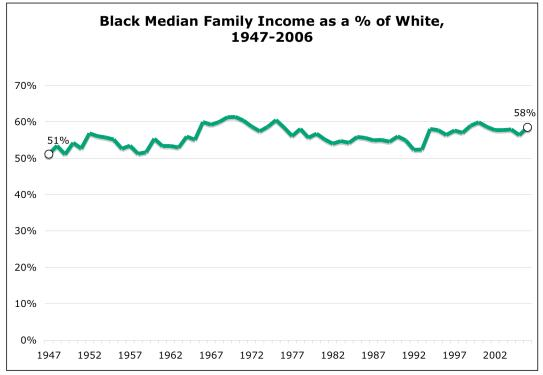


Source: U.S. Census Bureau, Historical Income Statistics, Table P-1.



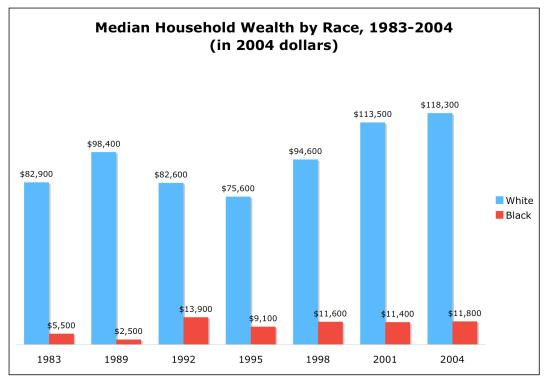


Source: U.S. Census Bureau, Historical Income Statistics, Table F-5.

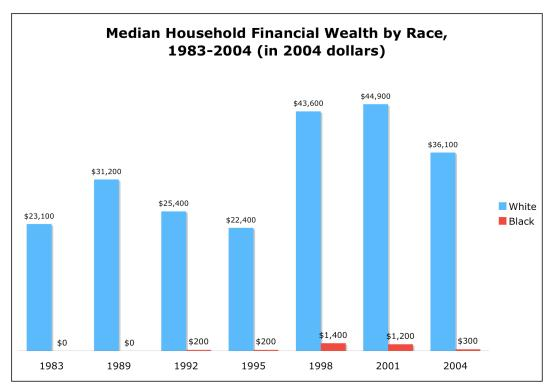


Source: U.S. Census Bureau, Historical Income Statistics, Table F-5.





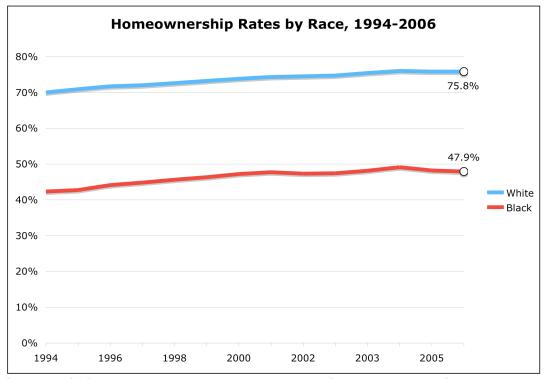
Source: Economic Policy Institute, *The State of Working America, 2006-07,* Table 5.6, p. 258. Based on analysis of Federal Reserve Survey of Consumer Finances data.



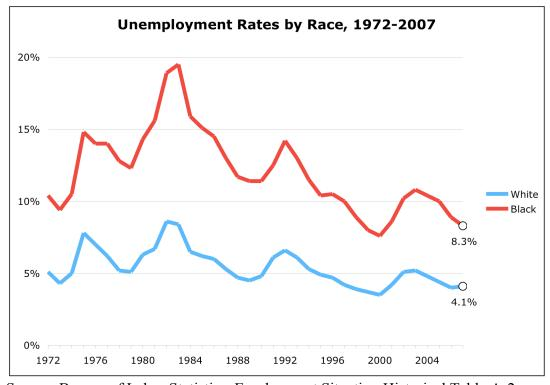
Source: Economic Policy Institute, *The State of Working America, 2006-07,* Table 5.6, p. 258. Based on analysis of Federal Reserve Survey of Consumer Finances data. Financial wealth is household wealth minus home equity.

June 9, 2008 4





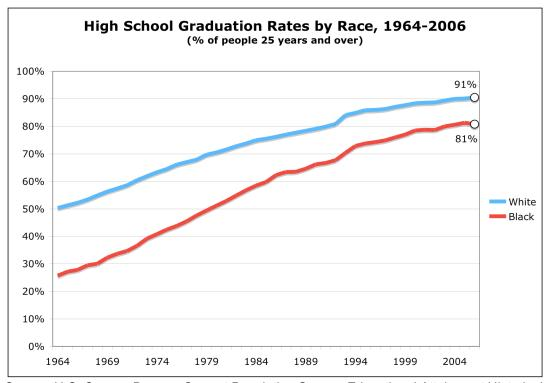
Source: U.S. Census Bureau, Housing Vacancies and Ownership, Annual Statistics: 2006, Table 20.



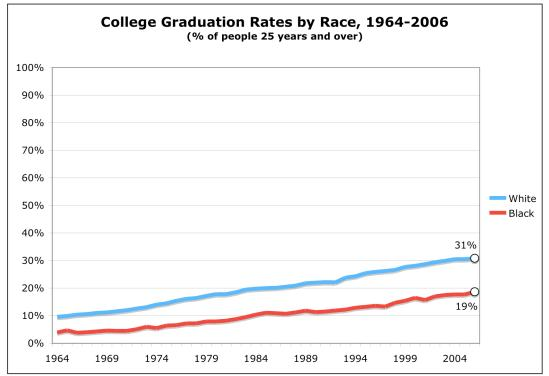
Source: Bureau of Labor Statistics, Employment Situation Historical Table A-2.

June 9, 2008 5



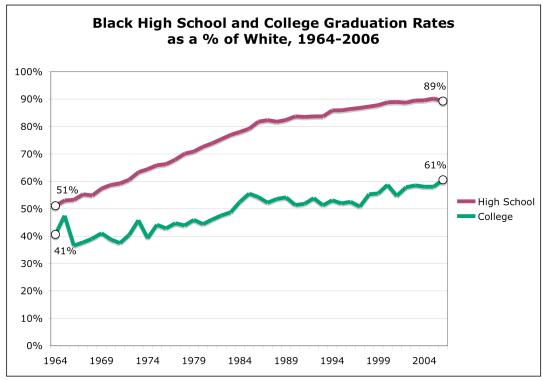


Source: U.S. Census Bureau, Current Population Survey, Educational Attainment Historical Tables, Table A-2.

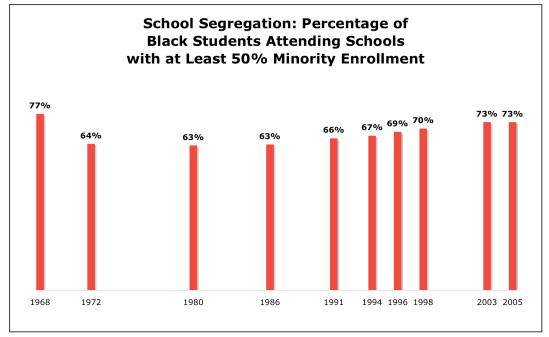


Source: U.S. Census Bureau, Current Population Survey, Educational Attainment Historical Tables, Table A-2.





Source: U.S. Census Bureau, Current Population Survey, Educational Attainment Historical Tables, Table A-2.



Source: Analysis of U.S. Department of Education data. 1968-98: Gary Orfield, "Schools More Separate: Consequences of a Decade of Resegregation," Harvard Civil Rights Project, July, 2001, Table X. 2003: Orfield and Chungmei Lee, "Racial Transformation and the Changing Nature of Segregation," Harvard Civil Rights Project, January 2006, p. 10, Table 3. 2005: Orfield and Lee, "Historic Reversals, Accelerating Resegregation, and the Need for New Integration Strategies," UCLA Civil Rights Project, August 2007, p. 29, Table 10.